

NEWAGEPRODUCTS.COM/FLOORING

Table of Contents

4

5

6

8

10

12

14

16

18

20

22

23

24

Flooring Categories
Selecting The Right Materials
Luxury Vinyl Flooring
Luxury Vinyl Planks
Luxury Vinyl Tiles
Flooring Samples
Why Buy From NewAge
Planning Ahead
Virtual Design Consulation
Live Product Demonstration
Installation Method
Measurement Guide
Compare Chart
Product Testing
Customer Support
Full Product Listing
Contact NewAge

Have a Question? Give us a call.

- mewageproducts.com/contact-us
- **§** 1.877.306.8930



9.5mm Luxury Vinyl Planks in Natural Oak









Beautiful Flooring Made Easy



Your online source for premium flooring components that fit seamlessly and match perfectly.






Transform any space in your home

Our modular flooring designs give you the flexibility to create versatile, stylish floors that will let you make the most of any room.

KITCHEN · LAUNDRY · GARAGE · BASEMENT · BEDROOM LIVING ROOM • DINING ROOM • FAMILY ROOM • BAR





Selecting the right materials

Choose the look and finish that suit your style.

9.5mm & 5mm Luxury Vinyl Planks:



Natural Oak Gray Oak

Forest Oak



White Oak

9.5mm Luxury Vinyl Tiles:





Titanium Sandstone



Frost Gray

Charcoal

Flooring Accessories





LVP Colour-Matched Transition Strips, Multi-Purpose Reducers, and Stair Noses for Planks only

Aluminum Garage Endcaps Threshold



Use our free Roomvo visualizer to upload a photo of your room, select a product, and see flooring instantly in your space.

Try Visualizer Now →

Þ

STONE PLASTIC COMPOSITE

Luxury Vinyl Flooring

Durability options for any type of space

Our Stone Composite Flooring is an ideal solution for builders and interior designers, with durability that's ideal for commercial applications. NewAge associates will help with your selections.

Preparing your space for installation

Review our Garage or Interior Flooring Installation Guides below for exact details and steps on the whole install process from start to finish, to prepare your space prior to install.

Garage Installation Guide >

Home Installation Guide >

We make it easy to get the floors you'll love

Let us help you find your perfect flooring package.

Flooring Buying Guide >

Built to last, using better materials

The multi-layer composition of our stone composite flooring is engineered unlike any other, so you can worry less about how you're using it, and imagine all the places you can enjoy it. Learn more about how we developed our flooring.

Flooring Materials and Testing >

Not sure which Flooring is best for your space?

View our compare chart to review the key differences between the two flooring types and thicknesses.

View Compare Chart >

Thicker, stronger, and more beautiful Stone Composite Floors.



Easy to install **Click-Lock** profile (No glue required)



Attached Underlayment Can be installed in any room in your home • 9.5mm: Residential, Heavy Commercial, and Garage. • 5mm: Residential and Light Commercial. Waterproof when installed correctly No acclimation needed



Stain Resistant

Scratch Resistant



Easy To Clean



FloorScore[®] by SCS Certified

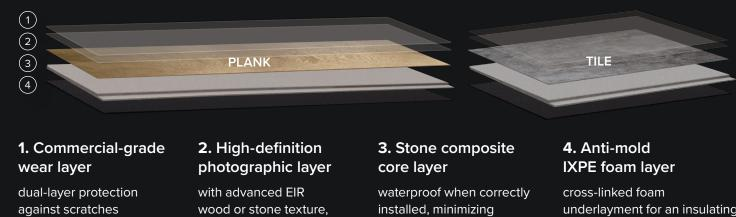
Tested for 35 individual Volatile Organic Compounds (VOCs) specified in CA Section 01350, for air quality ensuring that your home is safe. FloorScore® is the most recognized indoor air quality (IAQ) certification standard for hard surface flooring materials, adhesives, and underlayments.

What is the benefit to being FloorScore[®] Certified?

Indoor air quality is important because, if you're like most people, you spend around 90% of your time indoors. If you're breathing poor quality air, you could be facing a higher risk level for a variety of health problems, including headaches, dizziness, and more serious long-term conditions. The FloorScore® certification means healthier, cleaner air. And that means healthier humans and pets.

Our floors are built better

Our multi-layer floors are engineered to deliver the ultimate combination of durability and beauty.



for realism you can feel

• 9.5mm: 0.7 mm wear layer • Same thickness across both • 5mm: 0.5 mm wear layer 9.5mm and 5mm options

and stains



Healthy flooring choice for:

- Garages
- Offices
- Commercial
- Kitchens
- Bathrooms
- Living Room
- Laundry Room
- Bed Rooms
- Basements
- Trailers & RV's

expansion and contraction

- 9.5mm: 7.3 mm core layer
- 5mm: 3.5 mm core layer

underlayment for an insulating water resistant barrier

- 9.5mm: 1.5 mm foam layer
- 5mm: 1 mm foam layer

STONE PLASTIC COMPOSITE

Luxury Vinyl Planks

9.5mm Plank Dimensions (All Colour Options): 46 in. L x 8.85 in. W x 9.5mm H5mm Plank Dimensions (All Colour Options): 46 in. L x 8.98 in. W x 5mm H





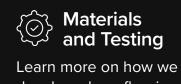


Natural Oak

Forest Oak White Oak

ControlFlooring
Buying GuideLet us help you find your

perfect flooring package.



developed our flooring. View Engineering Process >

5mm Luxury Vinyl Planks

Gray Oak

For residential and light commercial spaces, that require durability and style while also being budget friendly.

9.5mm Luxury Vinyl Planks

For garages, high-traffic areas and commercial spaces that require tough durability for long time use.





The warmth of wood with the strength of stone

Shop all Luxury Vinyl Plank Flooring >

Incredibly realistic wood plank styles, with the durability of a heavy or light commercial-grade solution with the different plank thicknesses offered. Our stone composite LVP floors provide an elegant and resilient solution for home flooring that is unmatched in other materials.

Our ultra-high definition printing technique perfectly captures the essence of beautiful wood floors, with advanced Embossed In Register (EIR) textures for a hyper realistic wood reproduction that feels and looks incredible, without the limitations of hardwood. We built a plank that takes the best attributes of every material, and fuses them into the perfect flooring solution.



Use our free Roomvo visualizer to upload a photo of your room, select a product, and see flooring instantly in your space.

Try Visualizer Now →

Finishing Touches

Shop all Accessories >

Complete your LVP floor with precision-fit and color-matched accessories for designer quality results.



Transition Strips*

Between two floors of same height (Plank to Tile)

ML Be of

Multi-Purpose Reducers*

Between two floors of different heights (Plank to Carpet)



Flooring Stairnose*

Provides a beautiful and protective finish to your stairs



Garage Door Thresholds

Creates a tight seal between garage doors and flooring



Aluminum Endcaps

Hides edge cuts without the need for baseboards

*Available in 9.5mm and 5mm size options, and available in all Plank colour options only.

STONE PLASTIC COMPOSITE

Luxury Vinyl Tiles

Tile Dimensions (All Colour Options): 23.15 in. L x 12 in. W x 9.5mm H











Titanium

Sandstone

Frost Gray



View Guide →





9.5mm Luxury Vinyl Tiles

Best used for garages, high-traffic areas, commercial and residential spaces that require tough durability for long time use.



Defy the limitations of traditional flooring

Shop all Luxury Vinyl Tile Flooring >

NewAge Stone Composite Luxury Vinyl Tile Flooring is the next evolution of resilient floors, with a commercial-grade 27.6 mil wear layer and stone composite core that is waterproof when correctly installed, capable of withstanding up to 40,000 lbs. rolling loads.

Built for durability and beauty, our floor planks and tiles meet the needs of the modern home, with the color and style options to improve the look of every space. We built a tile that takes the best attributes of every material, and fused them into the perfect flooring solution.

Tiles are available in 9.5mm thickness only.



Free Room Visualizer

Use our free Roomvo visualizer to upload a photo of your room, select a product, and see flooring instantly in your space.

Try Visualizer Now →

Finishing Touches

Shop all Accessories >

Complete your LVT floor with premium accessories like Aluminum Endcaps and Garage Door Thresholds for that perfect finished look in your space.



Garage Door Thresholds


Creates a tight seal between garage doors and flooring



Aluminum Endcaps

Hides edge cuts without the need for baseboards

5. | ?



SAMPLE KITS AND SWATCHES

See and feel the quality of our products

At NewAge, we design and manufacture all of our products using only the finest premium materials. Our samples let you or your clients feel the materials and see exactly how colors will look in their space, so selections can be made with confidence.

Home Sample Kit >

Explore finishes for hardware, faucets, backsplashes and countertops.

Flooring Sample Kit >

Our Luxury Vinyl Planks and Tiles come in a variety of elegant colors. Sample Kit is available for 9.5mm Flooring only, not 5mm Flooring.

Flooring Individual Samples >

Narrowed things down to a particular color? We'll send you a sample to help with your choice.

Home Door Samples >

View color options for the front doors of our home cabinets to match your flooring and create a completely new storage solution in your space.



FREE Material Samples

We'll send you up to **Two FREE individual samples**, so you can get a feel of the premium quality materials you can expect in every NewAge product.

Applicable to selective products. Contact our design service team for more information.







Received your samples, what's next?

Sometimes, having multiple great options can be a bit confusing. Here are a few tips to guide you to making a decision.

See things in a different light

Put samples up against furniture, walls and flooring to see how they match. Try them out in different rooms to see how they look in varying light conditions.

Fresh eyes, fresh opinion

It's often helpful to step away and enter a room again, as if seeing the sample for the first time. Friends and neighbors are also a great way to get a second opinion. Or third.

Crunch the numbers

Once you've landed on your choices, it's important to calculate how much product you'll need. Our designers can help as part of your free consultation, to make sure you order the perfect amount to fit your space and your budget.

Make your plans a reality

Now comes the fun part. Connect with one of our award-winning NewAge design experts. Book your free appointment on our Design Services Page anytime.



NEWAGE SERVICES

Why buy from NewAge Products

NewAge Products are designed and crafted only with premium quality materials. Our modular designs are your assurance that components fit together seamlessly, and we offer expert assistance and support every step of the way.

FREE Design Services >

Get your home reno project off the ground quicker, with a FREE consultation with one of our award-winning design experts.

Flooring Sample Kits and Swatches >

Feel textures and see colors firsthand, so you can choose the one that will be perfect in your space.

NewAge Installation Services >

Our team of licensed installers gets your home project completed faster, letting you enjoy your organized space sooner and stress-free.







HOW TO SHOP

Update your new flooring with ease

Whether you're a home improvement professional or homeowner, dealing with NewAge means you can enjoy perks that make the entire process smooth and easy – from free personalized design assistance and exclusive discounts to convenient delivery options.

Shop all Flooring Products >

Our modular design means you can pick flooring and accessories to easily create a durable and stylish solution for home or commercial use.

Home Cabinetry Builder >

Build sets virtually with the online tool that makes sure you'll get everything you need.

Expertly Pre-Configured Flooring

Save time by browsing our various flooring bundles, that let you choose the size and accessories that fit your space and style.

LVP	LVT
FLOORING >	FLOORING >

FLOORING BUNDLES >




Large item delivery made easy

An easier delivery process gets your home improvement project off to a great start. Choose from our standard curbside delivery, or upgrade to our premium White Glove delivery for a simplified, worry-free experience.



We Design, Engineer, & Sell Our Own Products

No private-labels. No rebranding inferior products. When we say we sell our own products, it means that from order, to factory, to shipping to your home, you are dealing with NewAge Products and no one else.



Great results start with smart planning

You can visualize your next room renovation but have you really thought about everything that will go into it? With a little imagination, and a lot of thinking, you can create a room that's easy to love. And easier to live in. Once you realize what your needs are, you'll be able to think of creative ways to satisfy them.

STEP 1	STEP 2	STEP 3
Pre-Planning	Schedule An Appointment	Let's Design Together
 Plan the transformation of your space. Use our Flooring Measurement Guide to create a sketch of your current space. Browse our product lineup and make preliminary product selections. Formulate a budget and explore financing options (Affirm Financing). 	Take advantage of our free expert design services! Visit our site newageproducts.com/virtual-design-consulation <u>OR</u> Call 1-877-306-8930 to schedule your personal phone or interactive video design consultation.	 Share your ideas and brainstorm with one of our design experts for FREE. Review preliminary drawings. Discuss any appliances involved, like fridges, stoves, microwaves, etc. Preview 3D design renders and finalize your product selections.
STED 4		

Finalize Your Plans

• Review and approve your final design and measurements with the NewAge design expert.

- · Submit your product order.
- Finalize payment arrangements.
- Create tentative project schedule.

Get Your Space Ready

- Dedicate sufficient space to store products before and during your reno. · Inspect items as they arrive and note any issues.
- Clear the area to be renovated. • Confirm start date with your installer.

Delivery Services

 Choose standard curbside delivery or upgrade and enjoy the worry-free experience of our White Glove Delivery. • White Glove includes removal of all boxes, packaging material and wood pallets, leaving your space clean and ready to enjoy.

Need the renovation done by a certain time?

Depending on the size and scope of your remodel, it could take weeks or months to ship and complete. Plan in advance for this as you decide when to start your project.





THINKING AHEAD: PRO TRADES

Home, Office, or Business?

We're your one-stop shop for all the cabinets, flooring, accessories and design inspiration you need to start a new business or to take your current one to a higher level. And our cabinetry arrives pre-assembled for fast, easy installation!

Choose Materials with Sample Swatches

See colors and feel the quality of our materials, finishes and textures to make decisions easier for you and your clients.

6-Month Design Hold

Plans and pricing are locked in for 6 months, giving you time to finalize those hard-to-close projects.

Take-Off Services

Accurate and easy to understand so you can quote quickly with confidence.

Accurate Engineering Drawings

The measurements and product specs you need for a detailed floor plan.

On time and under budget

FLEXIBLE DELIVERY

From curbside to white glove delivery, we've got options to fit your needs.

TIERED PRICING

The more you order, the more you save. Money in your pocket.

FREE DESIGN WORK

Our in-house designers help you create the perfect plan for your clients' space.

NEWAGE VIRTUAL DESIGN CONSULATION

It's like having your own personal designer

Get your home reno project off the ground quicker, with a FREE consultation with one of our award-winning design experts to take the quesswork out of your project.

Tell us about the problem you need to solve and our experts will help you find the perfect solution for your space.



Explore our products >

We'll walk you through all the options available on our site and help with your selections.



Connect with an expert designer >

Choose colours and styles that complement your décor, and visualize how your new space will look with custom 3D renders.



Live Product Demonstrations >

Let one of our experts walk you through the product of your choice live from our Experience Center.



REQUEST A VIRTUAL DESIGN CONSULTATION >

Schedule your phone or video consultation.



LIVE CHAT > Chat with our support team through our site.

EMAIL US > design@newageproducts.com

Bring your vision to life

We'll guide you through the entire process with personalized assistance and advice including:

- To get started, answer a short questionnaire
- Our team will call for an initial consultation
- Together we will create your perfect shopping experience



Award-Winning Design Expertise. At your service.

From small to a complete renovation, enjoy the confidence of knowing you're teaming up with an industry leader.

Our Design Team have been credited for awards such as:



MUSE Dot World Design Awards for professional excellence & conceptual interior design



Top 40 under 40 award for shaping the future of Canadian business



31st ranking on PROFIT 500 for our five-year revenue growth of 2,493%



Get the full experience of a showroom from the comfort of your home, or at our Toronto retail location.

Get a Personalized **Shopping Experience**

No matter in what stage of the shopping journey you are, we're here to assist you.

See all the ways we can help you to bring your dream project to life:

Guided Product Demonstrations

- Free 3D Design Services
- Product Settings for Every Space
- **Skilled Services Support**

Live Product **Demonstrations**

You wouldn't purchase a home without seeing it, so why are home reno products any different?

Connect live with product experts on our showroom floor, to get a first-hand look at what we have to offer.



SCHEDULE A LIVE **PRODUCT DEMO >**

Connect live with product experts from our showroom floor.

KOBALT

3YR Siletin seren an an seletin seren an an

SCHEDULE A VISIT TO THE **EXPERIENCE CENTER >**

Come explore our products in person, in our showroom in Toronto, Canada.















All the Ways You **Can Explore**

We offer a complete shopping experience, no matter where you are.

EXPLORE IN PERSON >

See for Yourself

Touch and feel our products, by exploring sizing, textures, and functions.

Let our Experts Help You

Allow one of our product experts to walk you through our products through guided Product Demonstrations and more.

Live Events and Exclusive Promos

There are experiences you'll only be able to have in person, in our Showroom in Toronto.

EXPLORE VIRTUALLY >



A Full Showroom at Your Fingertips

Visit us on your own schedule. Get the showroom experience from the comfort of your home any day, any time.



Live Product Demonstrations

Allow for one of our product experts to walk you through our products live from our showroom floor.



Virtual Expert Support

We offer personalized support for your next project. From installation services to detailed product information, and more.

Fresh upgrade for any room

Our flooring can be installed in any room of your home.



Above Grade (1)

Refers to any portion of the home that is above ground level, such as the upstairs or attic.

(2) On Grade

Refers to the main floor of the home that sits on ground level, such as living rooms or garages.

Below Grade

Refers to any level of the home that sits below the earth's surface, such as the basement.

Installation Method

For most types of flooring, there are multiple installation methods to use, such as Floating, Nail Down and Glue Down installation. Our floating flooring installation process is much simpler. All that is required is a simple Click-Lock installation, which doesn't require any adhesive at all. This makes Click-Lock one of the easiest installation methods and great for "DIYers".

NewAge Installation Services

Want help during installation? Our team of licensed installers gets your home project completed faster, letting you enjoy your organized space sooner.

Learn more about Installation Services >

Flooring Installation Manuals

Want help during installation? Our team of licensed installers gets your home project completed faster, letting you enjoy your organized space sooner.

Garage Installation Guide Home Installation Guide >



Measurement Guide

Determining how much flooring you need to buy is relatively simple, but it pays to measure properly. Follow these steps below to accurately calculate how much flooring you need for your project.

STEP 1: Get a Rough Estimate

Not all rooms are perfectly square or rectangular, so it's best to start with the largest measurements and work backwards — subtracting from the total area that does not require flooring. To get a rough estimate as your starting point, you will calculate the gross square footage of a room. Begin with the longest measurement from wall to wall, in both directions (length and width of the room). You will subtract for permanent objects and irregularities in the shape of the room in Step 2.

Multiply Length by Width to get the gross area:

- Measure the longest width from one wall to another, then round up to the nearest foot.
- Measure the longest length between the other two walls, then round up to the nearest foot.
- Multiply the two numbers to get the rough estimate.
- Example: Width 20 ft; Length 10 ft; 20 x 10 = 200 sq. ft.

STEP 2: Subtract the Area of Permanent Objects

To get an accurate estimate for the amount of flooring you will need, you should subtract the floor space of permanent objects where flooring will not be installed — for example, kitchen islands or staircases.

- Find the square footage of the object (width x length).

STEP 3: Add the Measurements for All Rooms in the Project

Complete Step 1 and Step 2 for each room you will be installing the same type of flooring in, then add the total areas of the rooms.

STEP 4: Factor in Waste for Your Flooring Project

Virtually every flooring project requires cuts so that the flooring can fit exactly within the space. The general rule of thumb is to add ten percent to the total amount needed to account for waste. This buffer takes into consideration small pieces left over after making cuts, measurement or cutting errors, and planks or tiles that get damaged during the project.

• Example: 400 sq. ft. x 0.10 = 40 + 400 = 440 sq. ft. needed

• Make a list of all the rooms that you will be buying the same flooring for, and calculate each one individually.

• Take the total area of unusable floor place and subtract that from the rough estimate you calculated in Step 1. • Example: (Gross Area of the Room) 200 sq. ft. minus (Area of the Kitchen Island) 20 sq. ft. = 180 sq. ft.

• Example: (Room 1) 180 sq. ft. + (Room 2) 110 sq. ft. + (Room 3) 110 sq. ft. = 400 sq. ft. total flooring needed.

Compare Chart

View our chart below to review the key differences between the two flooring types and thicknesses.

PHYSICAL PROPERTIES (LUXURY VINYL PLANKS AND TILES)				
Specification Stone Composite LVP Flooring 9.5 mm		Stone Composite LVT Flooring 9.5 mm	Stone Composite LVP Flooring 5 mm	
*Ideal Installation Space	Residential, Heavy Commercial, Garage	Residential, Heavy Commercial, Garage	Residential and Light Commercial	
Length (inches)	46	23.15	46	
Width (inches)	8.85	12	8.98	
Overall Thickness (mm)	9.5	9.5	5	
Wear Layer Thickness (mm)	0.7	0.7	0.5	
Core Layer Thickness (mm)	7.3	7.3	3.5	
IXPE Foam Layer Thickness (mm)	1.5	1.5	1	
Finish	EIR (Embossed in Register)	Stone Textured	EIR (Embossed in Register)	
Profile	Micro-Bevel	Bevel	Micro-Bevel	
Installation Type	Floating Floating		Floating	
Locking Mechanism	Drop In Click-Lock	Drop In Click-Lock	Drop In Click-Lock	
Acclimation	Not Required	Not Required	Not Required	
Pieces per carton	5 pieces	7 pieces	8 pieces	
Coverage per carton	Coverage per carton 14.15 sqft/carton		22.96 sqft/carton	
Warranty	Limited Lifetime Residential, Limited 10 Year Heavy Commercial, Limited 5 Years for Garage Spaces	Limited Lifetime Residential, Limited 10 Year Heavy Commercial, Limited 5 Years for Garage Spaces	Limited Lifetime Residential, Limited 10 Year Light Commercial	

Product Testing and Results

Rigorous product testing is an important part of our engineering process.

Test Description			9.5 mm Flooring	5 mm Flooring
Cleanability and Stain Resistance	NALFA LF 01- 2011 Section 3.4 (modified with additional chemicals)	List of chemicals (on page 28) are applied to flooring. It is rated depending on cleaning method required to remove chemical. No more than slight effect is allowed.	Passed test	Passed te
Big Ball Impact Test	NALFA LF 01-2011 Section 3.5	Polished steel ball weighing 224 g, measuring 38.1 mm in diameter dropped onto flooring and no Crack observed	Passed test with Heavy commercial rating	Passed te with Ligh commerci rating
Small Ball Impact Test	NALFA LF 01-2011 Section 3.6	Impact dart weighing 25.0 g. It shall consist of a steel or brass dart tipped with a 5 mm (0.197 in) diameter steel ball dropped onto flooring and no Crack observedPassed test with Heavy commercial rating		Passed te with Ligh commerci rating
Wear Resistance	NALFA LF 01-2011 Section 3.7	Using 180 grit aluminum oxide sand paper, it is rubbed on the flooring until wear layer is breached. Fresh sandpaper to be replaced every 200 cycles.	on with Heavy with Lig ver is commercial commercial er to rating rating	
Castor and Chair Scratch Resistance	NALFA LF 01-2011 Section 3.9	Caster wheels are applied to the flooring and cycled. No visible damaged to be observed after 25,000 cycles	Passed test	Passed te
Residual Indentation and Surface Integrity	ASTM F1914	Steel cylindrical foot is used to attempt to indent and puncture the flooring wear layer. Average of indents greater than 0.18mm or puncture through wear layer is not allowed	Passed test	Passed te
Dimensional Stability to Heat	ISO 23999 / ASTM F2199	Flooring is measured before and after conditioning at 70C for 6 hrs. Must meet dimension and curling acceptance criteria	Passed test	Passed te
Dimensional Stability to Cold	NewAge Internal Protocol	Flooring is measured before and after conditioning at -20C for 6 hrs. Must meet dimension and curling acceptance criteria	Passed test	N/A for indoor usage

STANDARDS - SAFETY AND PERFORMANCE (LUXURY VINYL TILES AND PLANKS)				
Test Description	Test Specification and Standard	NewAge Passing Requirements	9.5 mm Flooring	5 mm Flooring
Resistance to Chemicals	ASTM F925	List of chemicals (on page 28) are applied to flooring. It is rated depending on cleaning method required to remove chemical. No more than slight effect is allowed.	Passed test	Passed test
Heat Resistant	ASTM F1514	Color change observed under spectrophotometer must meet (avg, max) deltaE* < 8 after 7 days under 70C	Passed test	Passed test
Light Resistant	ASTM F1515	Color change observed under spectrophotometer must meet (avg, max) deltaE* < 8 after 300 h under Xenon-arc lamp light source	Passed test	Passed test
Indoor Air Quality	Floorscore Certification	Meets CA01350 air quality standard	Passed test Passed test	
7 Phthalate	CPSC- CH-C1001-09.3	CPSIA	Passed test Passed test	
Heavy Metals	US EPA 3050B/3051	California Prop 65	Passed test Passed test	
Coefficient of Friction	ASTM C1028-07e1	Static coefficient of friction >0.6 under wet condition	Passed test Passed test	
Critical Radiant Flux	ASTM E648	Measures the level of incident radiant heat energy on a floor covering system at the most distant flame-out point. Measurement must be >= 0.45 W/cm2	Passed test	Passed test
Sound (STC)	ASTM E90 / ASTM E413	Measures the Sound Transmission Class (STC) on how well the flooring attenuates airborn sound. STC must be >50	Passed test	Passed test
Sound (IIC)	ASTM E492 / E989 / E2179	Measures the Impact Insulation Class (IIC) on how well the flooring soundproofs impact noise. IIC must be >50	Passed test	Passed test
Concentrated Load	NewAge Internal Protocol	Press 3 inch round disc until failure in Flooring core material. Must be greater than 40,000 lbs	Passed test	N/A for indoor usage

STANDARDS - SAFETY AND PERFORMANCE (LUXURY VINYL TILES AND PLANKS)				
Test Description	Test Specification and Standard	NewAge Passing Requirements	9.5 mm Flooring	5 mm Flooring
Fungal Resistance	ASTM G21	Observe growth of test organisms. Observations are recorded after 28 days at 85% RH, 28C. No growth is to be observed	Passed test	Passed test
Moisture Absorption	ISO 62:2008 Method 1 (for 24h immersion period)	Dry in oven at 50C for 24h then immerse in water at 23C for 24h. % Water absoption must be <0.1%.	Passed test	Passed test
Water Leakage Testing	NewAge Internal Protocol	Water is pooled on the seam of assembled flooring for 24 hrs. No liquid is to penetrate through the seam.	Passed test	Passed test

The best features of every flooring material, combined.

We've developed a commercial-quality flooring with the natural beauty of wood or stone, that's durable enough for use in any interior space, even the garage. Each material layer is engineered for the perfect balance of resilience, style, and convenience.

Learn More → V



Watch Flooring Testing Video >

List of Chemicals Tested on Flooring

Detailed results of NALFA LF 01-2011 Section 3.4 Test (Stain Resistance)		
Reagent/Chemical	Rating	Grade
Distilled Water	No Effect	0
Ethanol Solution	No Effect	0
Acetone	No Effect	0
Household Ammonia	No Effect	0
10% Citric Acid	No Effect	0
Vegetable Oil	No Effect	0
Coffee	No Effect	0
Теа	No Effect	0
Ketchup	No Effect	0
Mustard	No Effect	0
10% Povidone Iodine	No Effect	0
#2 Pencil	No Effect	0
Pool Sanitzer	No Effect	0
Pool Clarifier	No Effect	0
Pool Algae Guard	No Effect	0
Brake Fluid	No Effect	0
Black Permanent Marker	Slight Effect	3
Black Paste Shoe Polish	Slight Effect	5

Detailed results of ASTM F925 Test (Resistance to Chemicals)			
Reagent/Chemical	Surface Attack Grade	Colour Change Grade	Surface Dulling Grade
White Vinegar (5% Acetic Acid)	0	0	0
Rubbing Alcohol (70% Isopropyl Alcohol)	0	0	0
White Mineral Oil (Medicinal Grade)	0	0	0
Sodium Hydroxide Solution (5% NaOH)	0	0	0
Hydrochloric Acid Solution (5% HCl)	0	0	0
Sulfuric Acid Solution (5% H ₂ SO ₄)	0	0	0
Household Ammonia Solution (5% NH₄OH)	0	0	0
Household Bleach (5.25% NaOCI)	0	0	0
Olive Oil (Light)	0	0	0
Kerozene (K1)	0	0	0
Unleaded Gasoline (Regular Grade)	0	0	0
Phenol (5% Active Phenol)	0	0	0

Need some extra assistance or support?

Check out our video tutorials, planning guides, and FAQ to get you up and running. We're frequently adding helpful tips and installation walkthroughs across all our products.

LVP Support >

LVT Support >

Video Guides



How to Install Stone Composite Flooring

We walk you through the process of installing NewAge Stone Composite Flooring.



How to Install Transition Strip or Reducer

This is how our accessories transition strips and reducers are installed to NewAge Flooring.

Questions or comments? Please call us at **1.877.306.8930**. For a faster response, chat with live support at www.newageproducts.com



Product Warranty

Stone Composite LVP Flooring 9.5mm

Limited Lifetime Residential, Limited 10 Year Heavy Commercial, 5 Years for Garage Spaces

Stone Composite LVT Flooring 9.5mm

Limited Lifetime Residential, Limited 10 Year Heavy Commercial, 5 Years for Garage Spaces

Stone Composite LVP Flooring 5mm

Limited Lifetime Residential, Limited 10 Year Light Commercial

Our entire Flooring product collection

For quick and easy access and review of all our products across all flooring categories.

9.5mm Luxury Vinyl Planks

SKU #	Product Description
12010	Flooring Wood Plank - Natural Oak (5-pack)
12011	Flooring Wood Plank - Gray Oak (5-pack)
12012	Flooring Wood Plank - White Oak (5-pack)
12013	Flooring Wood Plank - Forest Oak (5-pack)

9.5mm Luxury Vinyl Plank Bundles

SKU #	Product Description
12400	Natural Oak 168 Sq ft room with Transition Strip
12401	Gray Oak 168 Sq ft room with Transition Strip
12402	White Oak 168 Sq ft room with Transition Strip
12403	Forest Oak 168 Sq ft room with Transition Strip
12404	Natural Oak 168 Sq ft room with Reducer
12405	Gray Oak 168 Sq ft room with Reducer
12406	White Oak 168 Sq ft room with Reducer
12407	Forest Oak 168 Sq ft room with Reducer
12408	Natural Oak 216 Sq ft room with Transition Strip
12409	Gray Oak 216 Sq ft room with Transition Strip
12410	White Oak 216 Sq ft room with Transition Strip
12411	Forest Oak 216 Sq ft room with Transition Strip
12412	Natural Oak 216 Sq ft room with Reducer
12413	Gray Oak 216 Sq ft room with Reducer
12414	White Oak 216 Sq ft room with Reducer
12415	Forest Oak 216 Sq ft room with Reducer
12434	Natural Oak 1000 sq ft room
12435	Gray Oak 1000 sq ft room
12436	White Oak 1000 sq ft room
12437	Forest Oak 1000 sq ft room
12447	Natural Oak 400 sq ft room
12448	Gray Oak 400 sq ft room
12449	White Oak 400 sq ft room
12450	Forest Oak 400 sq ft room
12454	Natural Oak 600 sq ft room
12455	Gray Oak 600 sq ft room
12456	White Oak 600 sq ft room
12457	Forest Oak 600 sq ft room
12461	Natural Oak 800 sq ft room
12462	Gray Oak 800 sq ft room
12463	White Oak 800 sq ft room
12464	Forest Oak 800 sq ft room
12468	Natural Oak 250 sq ft room
12469	Gray Oak 250 sq ft room
12470	White Oak 250 sq ft room
12471	Forest Oak 250 sq ft room

9.5mm Samples

SKU #	Product Description
12091	Flooring Sample Kit
12080	Individual Flooring Sample-Gray Oak
12081	Individual Flooring Sample-Natural Oak
12082	Individual Flooring Sample-White Oak
12083	Individual Flooring Sample-Forest Oak
12084	Individual Flooring Sample-Sandstone
12085	Individual Flooring Sample-Titanium
12086	Individual Flooring Sample-Slate

9.5mm Luxury Vinyl Tiles

SKU #	Product Description
12000	Flooring Stone Tile - Slate (7-pack)
12001	Flooring Stone Tile - Titanium (7-pack)
12002	Flooring Stone Tile - Sandstone (7-pack)
12003	Flooring Stone Tile - Charcoal (7-pack)
12004	Flooring Stone Tile - Frost Grey (7-pack)

9.5mm Luxury Vinyl Tile Bundles

SKU #	Product Description
SK0 #	Flodder Description
12438	Sandstone 1000 sq ft room
12439	Slate 1000 sq ft room
12440	Titanium 1000 sq ft room
12451	Sandstone 400 sq ft room
12452	Slate 400 sq ft room
12453	Titanium 400 sq ft room
12458	Sandstone 600 sq ft room
12459	Slate 600 sq ft room
12460	Titanium 600 sq ft room
12465	Sandstone 800 sq ft room
12466	Slate 800 sq ft room
12467	Titanium 800 sq ft room
12472	Slate 250 sq ft room
12473	Titanium 250 sq ft room
12474	Sandstone 250 sq ft room

9.5mm Flooring Accessories

SKU #	Product Description
12030	Flooring T-Molding Transition Strip - Natural Oak
12031	Flooring T-Molding Transition Strip - Gray Oak
12032	Flooring T-Molding Transition Strip - White Oak
12033	Flooring T-Molding Transition Strip - Forest Oak
12040	Flooring Multi-Purpose Reducer - Natural Oak
12041	Flooring Multi-Purpose Reducer - Gray Oak
12042	Flooring Multi-Purpose Reducer - White Oak
12043	Flooring Multi-Purpose Reducer - Forest Oak
12090	20ft Garage Door Threshold - Black
12092	46in Silver Endcap (10-pack)
12108	Stairnose Tongue Profile 9.5mm - Natural Oak (2-pack)
12109	Stairnose Tongue Profile 9.5mm - Grey Oak (2-pack)
12110	Stairnose Tongue Profile 9.5mm - White Oak (2-pack)
12111	Stairnose Tongue Profile 9.5mm - Forest Oak (2-pack)
12112	Stairnose Groove Profile 9.5mm - Natural Oak (2-pack)
12113	Stairnose Groove Profile 9.5mm - Grey Oak (2-pack)
12114	Stairnose Groove Profile 9.5mm - White Oak (2-pack)
12115	Stairnose Groove Profile 9.5mm - Forest Oak (2-pack)



Start your dream renovation today

Visit our site www.newageproducts.com and search any of the SKU numbers below to shop our products.

5mm Luxury Vinyl Planks

SKU #	Product Description
12060	Stone Composite LVP Flooring 5mm - Natural Oak (8-pack)
12061	Stone Composite LVP Flooring 5mm - Grey Oak (8-pack)
12062	Stone Composite LVP Flooring 5mm - White Oak (8-pack)
12063	Stone Composite LVP Flooring 5mm - Forest Oak (8-pack)

5mm Luxury Vinyl Plank Bundles

SKU #	Product Description
12475	Stone Composite LVP Flooring 5mm-Natural Oak 200 Sq ft R
12476	Stone Composite LVP Flooring 5mm-Gray Oak 200 Sq ft Roc
12477	Stone Composite LVP Flooring 5mm-White Oak 200 Sq ft Ro
12478	Stone Composite LVP Flooring 5mm-Forest Oak 200 Sq ft Ro
12479	Stone Composite LVP Flooring 5mm-Natural Oak 300 Sq ft F
12480	Stone Composite LVP Flooring 5mm-Gray Oak 300 Sq ft Roc
12481	Stone Composite LVP Flooring 5mm-White Oak 300 Sq ft Ro
12482	Stone Composite LVP Flooring 5mm-Forest Oak 300 Sq ft Re
12483	Stone Composite LVP Flooring 5mm-Natural Oak 400 Sq ft F
12484	Stone Composite LVP Flooring 5mm-Gray Oak 400 Sq ft Roc
12485	Stone Composite LVP Flooring 5mm-White Oak 400 Sq ft Ro
12486	Stone Composite LVP Flooring 5mm-Forest Oak 400 Sq ft Ro
12487	Stone Composite LVP Flooring 5mm-Natural Oak 500 Sq ft F
12488	Stone Composite LVP Flooring 5mm-Gray Oak 500 Sq ft Roc
12489	Stone Composite LVP Flooring 5mm-White Oak 500 Sq ft Ro
12490	Stone Composite LVP Flooring 5mm-Forest Oak 500 Sq ft Re
12491	Stone Composite LVP Flooring 5mm-Natural Oak 600 Sq ft F
12492	Stone Composite LVP Flooring 5mm-Gray Oak 600 Sq ft Roc
12493	Stone Composite LVP Flooring 5mm-White Oak 600 Sq ft Ro
12494	Stone Composite LVP Flooring 5mm-Forest Oak 600 Sq ft Re
12495	Stone Composite LVP Flooring 5mm-Natural Oak 700 Sq ft R
12496	Stone Composite LVP Flooring 5mm-Gray Oak 700 Sq ft Roc
12497	Stone Composite LVP Flooring 5mm-White Oak 700 Sq ft Ro
12498	Stone Composite LVP Flooring 5mm-Forest Oak 700 Sq ft Ro
12499	Stone Composite LVP Flooring 5mm-Natural Oak 800 Sq ft F
12500	Stone Composite LVP Flooring 5mm-Gray Oak 800 Sq ft Roc
12501	Stone Composite LVP Flooring 5mm-White Oak 800 Sq ft Ro
12502	Stone Composite LVP Flooring 5mm-Forest Oak 800 Sq ft Re
12503	Stone Composite LVP Flooring 5mm-Natural Oak 900 Sq ft F
12504	Stone Composite LVP Flooring 5mm-Gray Oak 900 Sq ft Roc
12505	Stone Composite LVP Flooring 5mm-White Oak 900 Sq ft Ro
12506	Stone Composite LVP Flooring 5mm-Forest Oak 900 Sq ft Re
12507	Stone Composite LVP Flooring 5mm-Natural Oak 1000 Sq ft
12508	Stone Composite LVP Flooring 5mm-Gray Oak 1000 Sq ft Ro
12509	Stone Composite LVP Flooring 5mm-White Oak 1000 Sq ft R
12510	Stone Composite LVP Flooring 5mm-Forest Oak 1000 Sq ft F

5mm Samples

SKU #	Product Description
12150	Individual 5mm Flooring Sample- Gray Oak
12151	Individual 5mm Flooring Sample- Natural Oak
12152	Individual 5mm Flooring Sample- White Oak
12153	Individual 5mm Flooring Sample- Forest Oak



Room om oom Room t Room oom Room Room



SKU #	Product Description
12064	T-Moulding Transition Strip 5mm - Natural Oak
12065	T-Moulding Transition Strip 5mm - Grey Oak
12066	T-Moulding Transition Strip 5mm - White Oak
12067	T-Moulding Transition Strip 5mm - Forest Oak
12068	Multi-Purpose Reducer 5mm - Natural Oak
12069	Multi-Purpose Reducer 5mm - Grey Oak
12070	Multi-Purpose Reducer 5mm - White Oak
12071	Multi-Purpose Reducer 5mm - Forest Oak
12100	Stairnose Tongue Profile 5mm - Natural Oak (2-pack)
12101	Stairnose Tongue Profile 5mm - Grey Oak (2-pack)
12102	Stairnose Tongue Profile 5mm - White Oak (2-pack)
12103	Stairnose Tongue Profile 5mm - Forest Oak (2-pack)
12104	Stairnose Groove Profile 5mm - Natural Oak (2-pack)
12105	Stairnose Groove Profile 5mm - Grey Oak (2-pack)
12106	Stairnose Groove Profile 5mm - White Oak (2-pack)
12107	Stairnose Groove Profile 5mm - Forest Oak (2-pack)

To shop now, visit shopnewage.com >



Contact us today

1.877.306.8930 Mon-Fri 8:00am - 9:00pm EST Sat 9:00am - 5:30pm EST

f 💿 🖗 in 🗗 🕏

To order, visit **shopnewage.com** or call **1.877.306.8930** for customer service on orders.

Prices are subject to change. While quantities last.

Share Your Style!

Tag us in your pictures showing your unique style and space.

@newageproductsinc



